

3rd Quarter of Fiscal Year 2023 (Ending February 28, 2024)Financial Results Briefing Materials

January 15, 2024

FURUNO ELECTRIC CO., LTD.

Cautions:

This document is a translation of the Japanese original, which is authoritative.

The information listed in these materials regarding the Company's forecasts are determined by management, based on the information available at the time of announcement, and potential risks and uncertainties. It should be noted that the actual results may differ substantially from these forecasts, due to these various elements.

The numerical values shown in these materials are the monetary amounts listed in the consolidated balance sheet, consolidated profit-and-loss statement, consolidated statement of changes in shareholders' equity, and notes to consolidated financial statements. Shown values of less than one unit are truncated, and ratios and other values are rounded off.

- * "E" in this material represents that the figure is an estimation or a projection for operation.
- ** "FY" in this material indicates the fiscal year ending February 28 (29) of the succeeding year.
- *** "3Q" in this material represents the three-month period beginning on March 1 and ending on November 30.

Summary of 3rd Quarter of FY 2023

FURUNO

Net Sales: Increase

Increase in sales in all regions for Marine business with continued increase in production to catch-up high backlog and normalize delivery dates

Operating Profit: Increase

- Gross profit increased with efforts to improve production efficiency, price management, etc.
- Continued investment for growth to strengthen sales and service structure

Financial Results Forecast: Upward Revision

> Better gross profit margin due to efforts to improve profitability

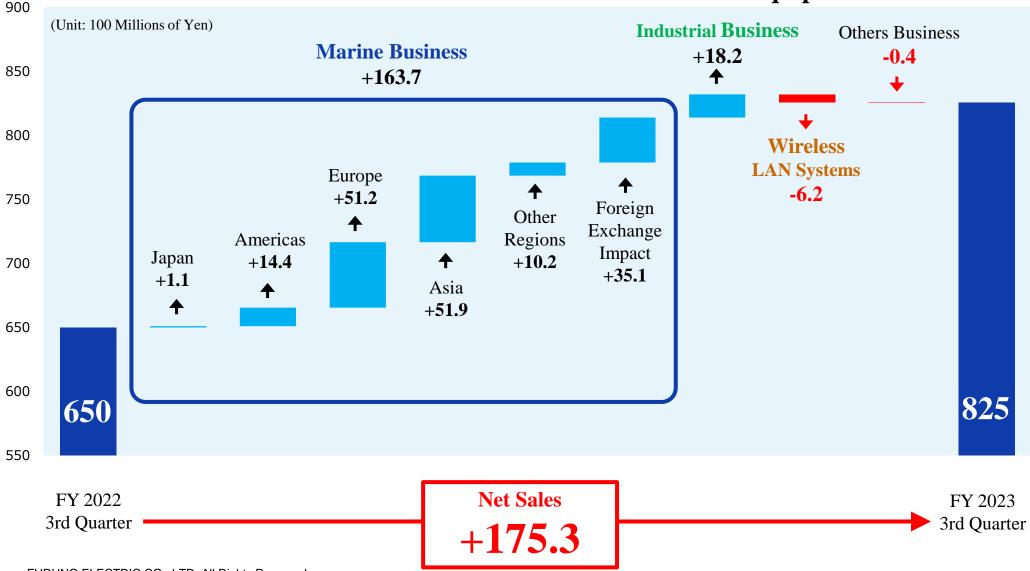
* Foreign Exchange Sensitivity (actual results for FY 2023)
[USD] Net sales: 130M yen, Operating income: 50M yen
[EUR] Net sales: 180M yen, Operation income: 90M yen

Increase in sales in all regions for Marine business Better profit margin due to efforts to improve profitability

(Unit: Millions of yen)	FY 2022 3 rd Quarter	FY 2023 3 rd Quarter	Year-over-Year (amount)	Year-over-Year (ratio)
Net Sales	64,979	82,506	+17,526	+27.0%
Gross Profit (Sales ratio)	25,252 (38.9%)	32,406 (39.3%)	+7,154	+28.3%
SG&A Expenses (Sales ratio)	23,927 (36.8%)	25,978 (31.5%)	+2,050	+8.6%
Operating Profit (Sales ratio)	1,324 (2.0%)	6,428 (7.8%)	+5,104	+385.4%
Ordinary Profit (Sales ratio)	2,306 (3.5%)	7,742 (9.4%)	+5,435	+235.7%
Profit Attributable to Owners of Parent (Sales ratio)	1,276 (2.0%)	6,129 (7.4%)	+4,852	+380.0%
R&D Expenses (Sales ratio)	4,119 (6.3%)	4,263 (5.2%)	+143	+3.5%
Capital Investment (Sales ratio)	1,962 (3.0%)	2,245 (2.7%)	+282	+14.4%
Depreciation Expenses (Sales ratio)	2,260 (3.5%)	2,515 (3.0%)	+255	+11.3%
(Unit: Yen, annual average exchange rate)				
1 USD	125	138	+13	+10.3%
1 EUR	136	150	+14	+10.4%

Analysis of Increase/Decrease in Net Sales

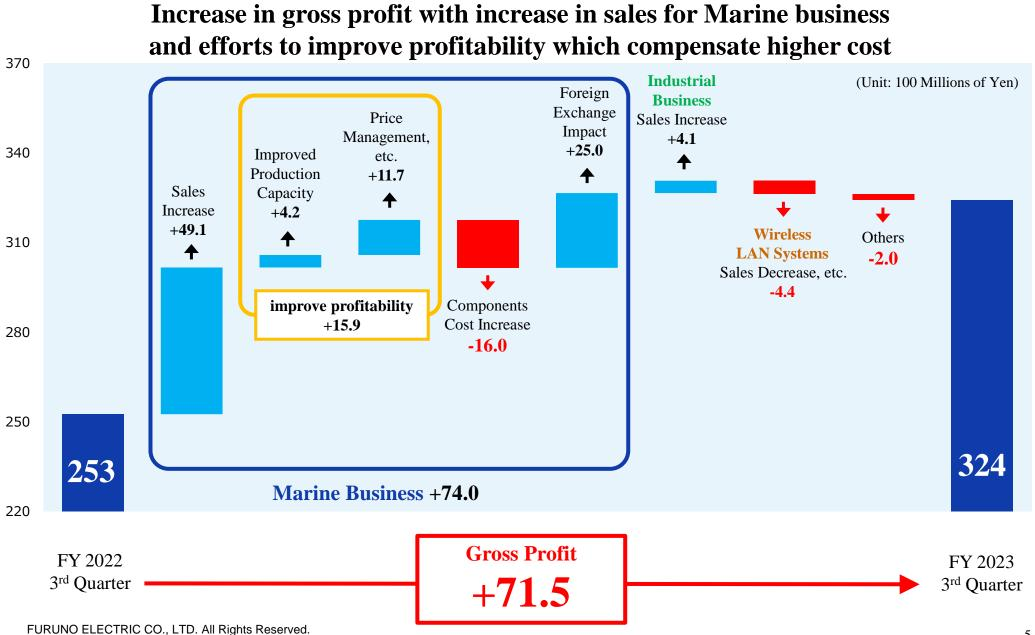
Increase in sales in all regions for Marine business mainly in merchant vessels Increase in sales for Industrial Business in Defense Equipment



FURUNO ELECTRIC CO., LTD. All Rights Reserved.

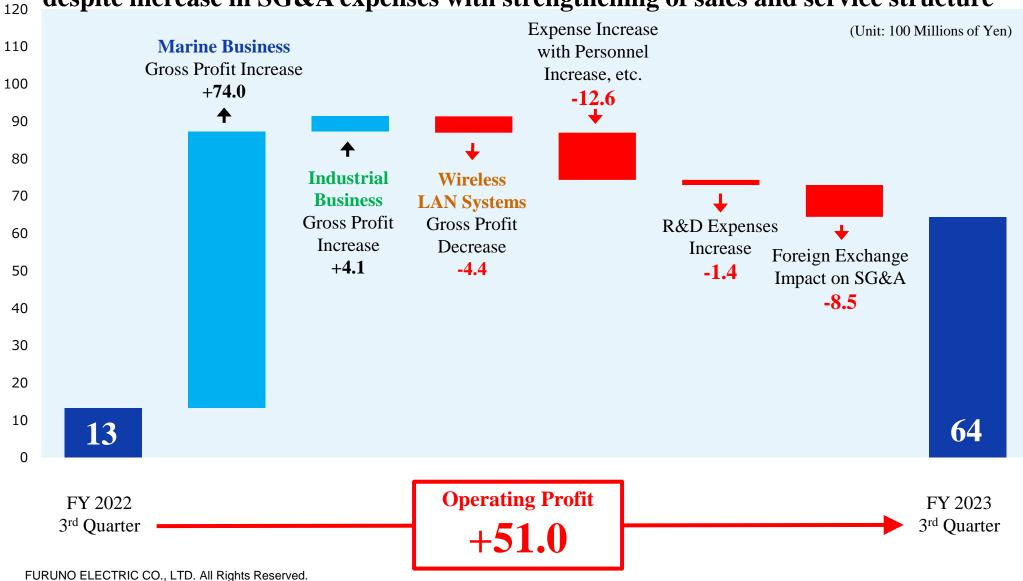
4

Analysis of Increase/Decrease in Gross Profit FURUNO



Analysis of Increase/Decrease in Operating Profit FURUNO

Significant Increase in profit with higher gross profit in Marine business, despite increase in SG&A expenses with strengthening of sales and service structure



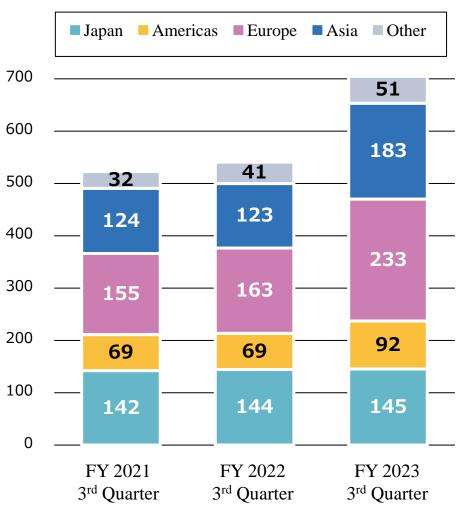
Overview of Marine Business

FURUNO

"100M" stands for 100 Million

Marine Business Consolidated Sales (by Region)

(Unit: 100 Millions of Yen)



Marine Business

Net Sales **705** 100M yen (+**30.3%** year-over-year)

Segment Profit **65.9** 100M yen (+**51.4** 100M yen)

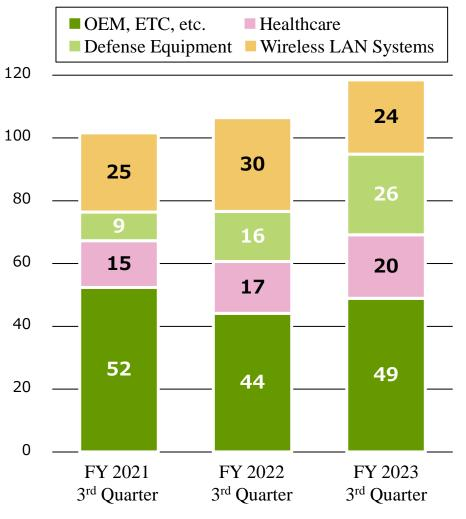
- Initiatives to eliminate high level of orders backlog
- Price management, etc., and yen depreciation
- Continued selection of projects based on profitability
- ◆ Japan: Net sales 145 100M yen (+0.7%)
 - Steady sales for Merchant newbuild projects
 - Improvement in sales for Fishery market
- ◆ Americas: Net sales 92 100M yen (+32.3%)
 - Increase in sales for Pleasure boats and Fishery market
- **Europe:** Net sales **233** 100M yen (+**43.0%**)
 - Expansion in sales for Merchant, Fishery and Pleasure boats
 - Steady increase in sales of maintenance services
- **Asia:** Net sales **183** 100M yen (+**48.6%**)
 - Steady sales for Merchant newbuild projects

Overview of Industrial Business

"100M" stands for 100 Million



(Unit: 100 Millions of Yen)



Industrial Business

Net Sales 94 100M yen (+23.8% year-over-year)

Segment Profit +2.9100M yen (+3.0 100M yen)

• Increase in sales and profit for each sector of Industrial business

• OEM, ETC, etc.: Net sales **49** 100M yen (+**10.8%**)

- Decrease in sales for OEM products
- Increase in sales for ETC and GNSS products

◆ Healthcare: Net sales 20 100M yen (+22.4%)

- Increase in sales for clinical chemistry analyzers
- ◆ Defense Equipment: Net sales 26 100M yen (+61.1%)

Wireless LAN Systems

Net Sales 24 100M yen (-20.7% year-over-year)

Segment Profit **-0.6** 100M yen (**-4.0** 100M yen)

• Decrease in sales for wireless LAN access point in the education market

Forecast for FY 2023: Upward Revision

FURUNO

Efforts to improve profitability and

expected firm demand environment in the Marine business

(Unit: Millions of yen)	FY 2022	FY 2023	FY 2023
	Results	Previous Forecast	Revised Forecast
Net Sales	91,325	105,000	105,000
Operating Profit	1,523	5,000	6,000
(Sales ratio)	(1.7%)	(4.8%)	(5.7%)
Ordinary Profit	2,593	6,000	7,000
(Sales ratio)	(2.8%)	(5.7%)	(6.2%)
Profit Attributable to Owners of Parent (Sales ratio)	1,348 (1.5%)	4,500 (4.3%)	5,000 (4.8%)

The dividend forecast is left unchanged

(Unit: yen)	2 nd Quarter	End of Term	Full Year	Payout Ratio
FY 2022	10	15	25	58.5%
FY 2023	20	25	45	28.4%

Appendix: Consolidated Balance Sheet

FURUNO

(Unit: Millions of yen)	Full Year FY 2022	3 rd Quarter FY 2023
Current assets	82,280	88,074
(Cash and deposits)	(15,376)	(12,494)
(Inventories)	(40,694)	(46,903)
Fixed assets	24,116	25,873
(Tangible fixed assets)	(13,914)	(14,502)
(Intangible fixed assets)	(4,034)	(4,428)
(Investments and other assets)	(6,167)	(6,942)
Total assets	106,396	113,947
Current liabilities	37,525	39,279
Long-term liabilities	16,368	13,725
Total liabilities	53,893	53,004
Shareholders' equity	50,023	55,075
Others	2,089	5,476
Non-controlling interests	389	391
Total net assets	52,503	60,943
Total liabilities and net assets	106,396	113,947

Equity ratio	49.0%	53.1%
--------------	-------	-------



Topics

Advertisement on trains and stations in Hanshin Railway

Our corporate advertisement series "We Want You to Know FURUNO" to promote our attractiveness and familiarity

The advertisements including new version are displayed on media in the Hanshin Railway facilities which connect Hyogo and Osaka.



It has been started from January 2024 and can be found at Hanshin Nishinomiya station

(the nearest station from our head office) and other stations between Osaka Umeda and Sanyo Himeji.



Sticker above train doors

Kobe Sannomiya station*

Hanshin Umeda station*

*for illustration purposes only

Participation in the second stage of the Nippon Foundation's Unmanned Vessel Project: Social Implementation

Program Overview

1. Demonstration Experiment

Design next-generation vessels and conduct ship-land operation demonstrations envisioning the future coastal shipping industry.

2. Standardization of developed technologies

Refine the unmanned ship operation technologies developed in the first stage and standardize them internationally.

3. Reinforcement of development process infrastructure

Advance simulation technology and generalize risk assessment based on the development process infrastructure established in the first stage.

4. Social implementation

Commercialize the automatic navigation and establish a certification scheme necessary for commercialization.

FURUNO Initiatives

Autonomous navigation functions on board the vessel: information recognition, automatic navigation avoidance, etc.







FURUNO dominates 2023 NMEA Product of Excellence Awards

About NMEA (National Marine Electronics Association)

The awards are given every fall to the products with the best design, performance, and reliability among marine electronic equipment released that year. FURUNO has received the NMEA Best Manufacturer Award in the "Fish Finder Category" for **53 consecutive years** since 1971.

FURUNO's awards at the 2023 NMEA



Best New Product Fish Finder FCV-800



Marine Specialty*

Scanning Sonar CSH-8L MARK-2 Awards in other categories* Radar NMEA2000 Sensor Fish Finder Marine Software Commercial

*: consecutive awards for multiple years



Publishment of FURUNO's Integrated Report 2023

Toward a sustainable society and further corporate value

This report focuses on our business vision "Achieve better safety, security and comfort to bring about a society and sea navigation that considers the needs of people and the environment," and introduces our vision and efforts to realize a sustainable society.

We will continue to promote constructive dialogue with our stakeholders and aim to further enhance our corporate value through better information disclosure in this Integrated Report and on our website.

For details, please refer to the "Integrated Report" page on our official website.

https://www.furuno.co.jp/en/csr/report/





FURUNO's Business Outline

Corporate Outline

Since commercializing the **world's first Fish Finder** in 1948, FURUNO has supplied many types of products for the marine electronics market. By using its exclusive knowledge of ultrasonic and electronics technologies, FURUNO has developed a wide array of products that have been world firsts and Japan firsts.

As of February 28, 2023



Nishinomiya Headquarter



R&D Building SOUTH WING

Company Name	FURUNO ELECTRIC CO., LTD.
Headquarters	Nishinomiya City, Hyogo, Japan
Incorporated	May 23, 1951
Business	Manufacturing and sale of maritime and industrial electronic products
Paid-in Capital	¥7,534 million
Number of Employees	3,310 (consolidated)
Consolidated Sales	¥91,325 million
President	Yukio Furuno
Stock Exchange Listing	Tokyo Stock Exchange, Prime Section

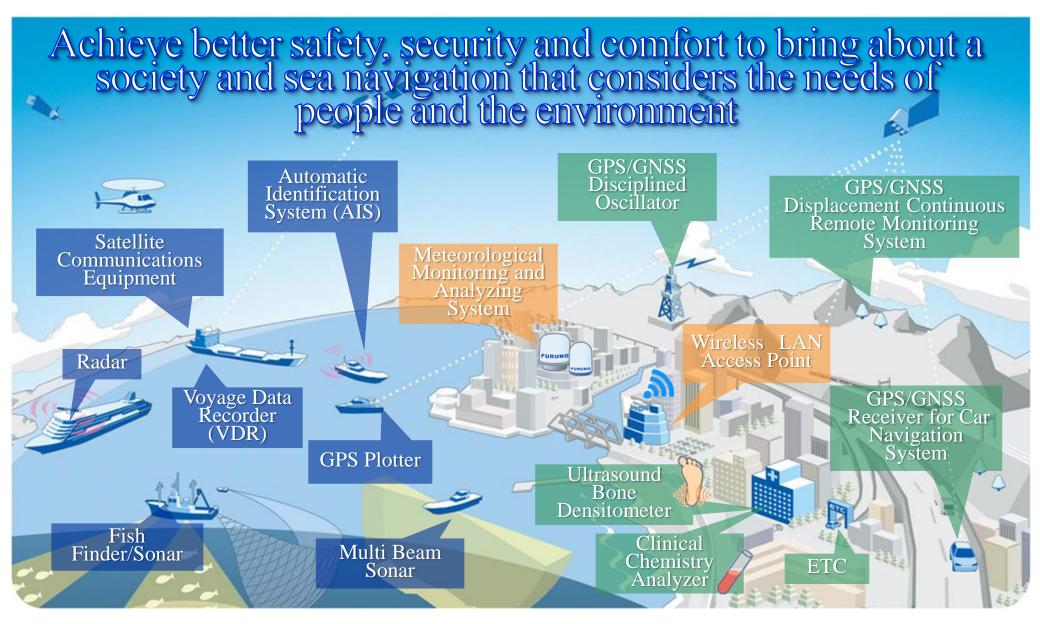
Investor Relations: http://www.furuno.co.jp/en/ir/

Products Site: http://www.furuno.com/en/

Corporate Movie: http://www.furuno.com/special/en/corporatemovie/

FURUNO's Business Fields

FURUNO



FURUNO's Marine Business

FURUNO

Radiotelephone

For Merchant Vessels	FORUME FORUME CONSTRUCTION Radar	ECDIS (Electronic Chart Display and Information System)	SafeComNet FURUMO Medie Starties Stortes FURUMO Satellite Communications Equipment
For Fishing Vessels		200 230 100 23 100 23 100 23 100 100 20.0 80 20.0 80 20.0 100	

For Pleasure BoatsImage: Straight of the str

Fish Finder

Current Indicator

Sonar

FURUNO's Industrial Business

FURUNO





